Recognizing Implicit Bias and Using Data to Overcome It

February 21, 2023



Speakers



Desmond Hollingsworth Deloitte Consulting



Hugh O'Toole Innovu




Deborah Partsch Innovu



Janaera Gaston **Northeast Business Group** on Health



Dawn Brown National Alliance of Mental Illness









Health & Equity Framework

Understand Impact of Differences

- Engage diverse communities
- Obtain data at Community and Organizational Level
- Analyze "variation" not "averages"
- Examine business case to address

Integrate Equity into Strategy

- Break down silos (eg D&I, HR, Benefits, Wellbeing)
- Establish Equity Metrics for Programs
- Improve program responsiveness
- Extend cultural focus (eg culture of health, safety & equity)

Evaluate & Engage Supply Chain

- Include equity & inclusion in accountabilities
- Focus on direct (health plans, vendors) and indirect (providers) influence
- Create transparency on performance
- Align incentives with expectations

Sustain Culture of Inclusion

- Makeup of governance & key advisors
- Inclusion in balanced scorecard
- Organization values & objectives
- Investment consistent with needs & strategy



Keynote Presentation



Demond HollingsworthDeloitte Consulting



Deloitte.

Bias in Healthcare

FEBRUARY 2023





Dr. Vivien Theodore ThomasCo Creator of blue baby surgery



Alexa Irene Canady First female African American neurosurgeon

Copyright © 2022 Deloitte Development LLC. All rights reserved.



Rebecca Crumpler, M.D.First African American woman to earn a

medical degree



Dr. Nathan Francis Mossell Champion for the Frederick Douglass Memorial Hospital and Training school

HONORING

THE PAST

EDUCATING

THE PRESENT

INSPIRING

THE FUTURE

Health equity is more than equal access to care

The fair and just opportunity for everyone to fulfill their human potential in all aspects of health and wellbeing

Health and well-being include **not only clinical issues** traditionally addressed by the healthcare system, but also a person's **mental**, **social**, **emotional**, **physical**, **and spiritual health**.

Inequality in Healthcare

Disparities across the healthcare system (in the US and globally)

Racial disparities in healthcare

The disparate impacts of the COVID-19 pandemic, ongoing incidents of police brutality, and recent rise in Asian hate crimes have brought health and health care disparities into sharper focus among the media and public.

However, health and health care disparities are not new. They have been documented for decades and reflect longstanding structural and systemic inequities rooted in racism and discrimination.

Focused examples for today's discussion



Vaccinations

Global inequalities in vaccination distribution and it's implications for lower income people and people of color



Flint Water Crisis

Funding due to demographic makeup of a city can lead local governments to make financial decisions with negative health implications



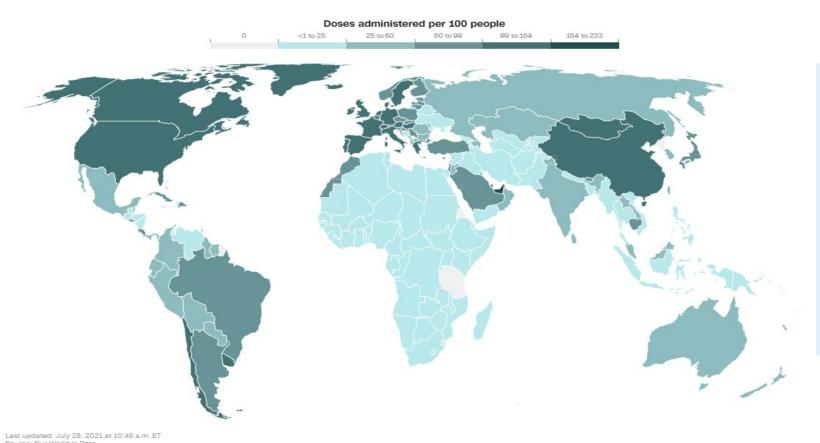
Birthing Outcomes

Race and gender discrimination amongst black women and outcome for these women and their babies

Source: Kaiser Family Foundation

Vaccination tracking worldwide¹

Vaccines have been disproportionally distributed to countries with high income levels



As of the end of July, 214 countries and territories have administered over 3 billion doses of COVID vaccine. The economic outlook for rich countries versus low- and middle-income countries seems to be getting larger as the pandemic rages on and low access to vaccinations impact lowand middle-income nations

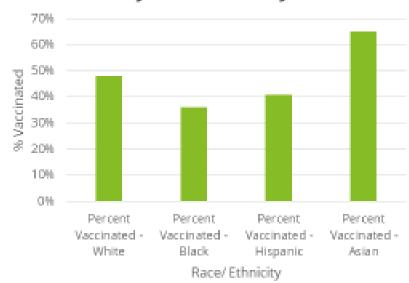
Vaccination tracking worldwide¹ (as of July 28, 2021)

Vaccination Rates¹ by Race/ Ethnicity in US

US vaccination rates vary by race across states (-25 [Florida] to +8 [Alaska])

	White		Black			Hispanic			Asian	
	Percent Vaccinated	Percent Vaccinated	White to Black Ratio	Percentage Points from White	Percent Vaccinated	White to Hispanic Ratio	Percentage Points from White	Percent Vaccinated	White to Asian Ratio	Percentage Points from White
Total (40 States)	48%	36%	1.3	-12	41%	1.2	-7	65%	0.7	17

Vaccination Rate Among 40 States by Race/ Ethnicity



A new vaccination approach: Reaching those who weren't planning to get the shot Bracey Harris, May 1, 2021

On the second Saturday in April, Dr. Karen Smith was able to easily find a parking space at the Freedom Chapel AME Zion Church — the first sign that something was off.

Smith, who has a family medicine practice in the rural North Carolina town of Raeford, had come to the church with enough doses to vaccinate 1,000 people.

On the morning of April 10, there were only a few takers in a community where plenty of local residents remained eligible for a shot. Only 14 percent of residents in Hoke County have been fully vaccinated. The rate is the second lowest in the state and trails well behind the nation's <u>average</u> of nearly 31 percent.

After vaccinating about 50 people and at least 100 doses thawed for use, Dr Smith left the vaccination site to seek out members in their community, going to:

- Poultry Plant
- · County Jail
- Convenience Store

Vaccination Rates1 by Race/ Ethnicity in US (as of July 19, 2021)

Latest Data on COVID-19 Vaccinations by Race/Ethnicity | KFF



Flint, MI Water Crisis



Flint was a bustling city many people were employed by GM

When GM downsized in the 1980's the city went into an economic decline to under 100,000 people


Over 50% of the city is **black** (only about 14% of the State of Michigan is black)



August 2014

Residents began complaining that their water had strange odors, and was brown colored

Flint issued a boil water advisory, after fecal bacteria was found in the water



September 2015

The water was deemed unsafe to drink or cook with and later is discovered that the number of children with elevated lead levels has tripled



March 2017

A federal judge approves \$97 million settlement to replace galvanized steel water lines and pipes that connect household plumbing

April 2014

State, city, and county officials decided to switch Flint to a new water source from Lake Huron to save money on water to offset \$25 million deficit from the city

June 2015

EPA found dangerous lead levels in Flint's water

Some health of effects of lead are: heart, kidneys and nerves and in children impaired cognition, behavioral disorders, hearing problems and delayed puberty

December 2015

At the end of 2015, the mayor declared the city in a state of emergency

In January 2016 President Obama then declared it a federal emergency and enabled \$5 million in aid funding and FEMA support

August 2020

State of Michigan reached \$600 million settlement in Flint water crisis lawsuit as direct payments to Flint residents

Pregnancy and birthing outcomes for Black Mothers

3-4x

black mothers die at a rate faster than white mothers

49%

black women are more likely to deliver prematurely than white women

2x

black babies are more likely to die before their first birthday than white babies

33%

of black women discriminated against because of race when going to a doctor/health clinic

Double "whammy" of **race + gender discrimination** across all socioeconomic and education statuses likely the most significant factor in driving poor maternal outcomes in black women in the US

After the birth of her daughter, Serena Williams experienced complications that led her to become an advocate for black mothers due their extreme disparities in birthing outcomes across the world.

She is an investor in Mahmee, a digital health startup focused on care coordination and support for new mothers.





Read about Serena's childbirth experience on CNN (Link here)

After delivering her daughter early at 32 weeks, US Olympian Allyson Felix became an advocate for the #HearHer campaign to raise awareness for mothers to learn urgent maternal health warning signs and encouraging their supports systems and health care providers to listen when they express concerns.

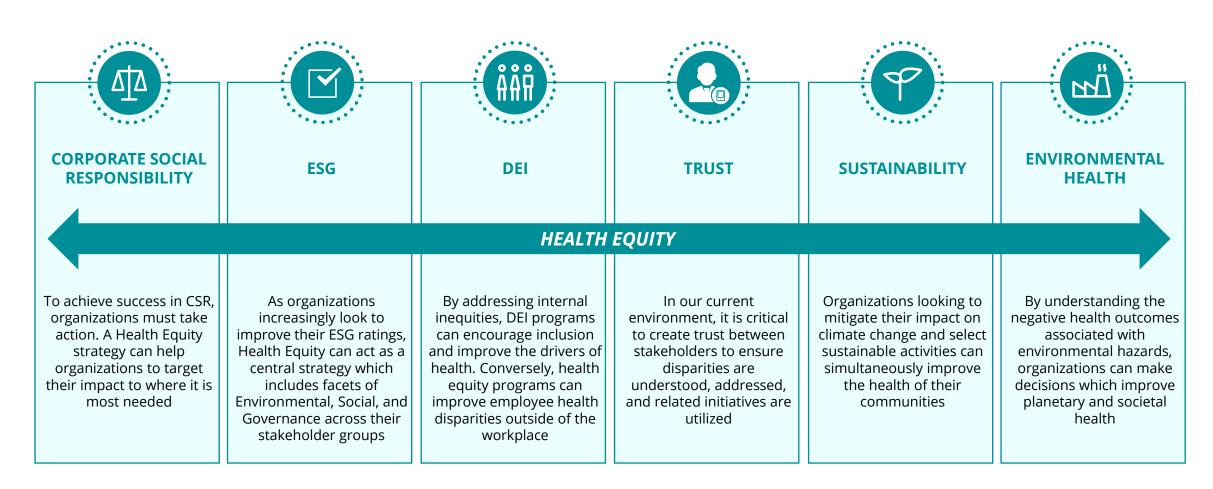


Watch an interview about Allyson's childbirth experience on the CDC's website (Link here)

Advancing Health Equity

Copyright ® 2019 Deloitte Development LLC. All rights reserved.

Health Equity can act as a force multiplier for other intersectional priorities that that matter to organizations and their broader communities



Copyright © 2022 Deloitte Development LLC. All rights reserved.

Health equity cannot be achieved by improving health care – instead we must address the underlying root causes of health inequities



Racism & bias within & outside health care

System of structuring opportunity and assigning value based on physical appearance, socioeconomic status or other properties¹

<u>Example</u>: Even after adjusting for demographic factors, people who have experienced racism have a higher risk of chronic inflammation, illness, high blood pressure, and other critical health disparities²



Structural flaws in the health care system

Barriers to timely, affordable, and quality health care necessary for promoting full health and well-being³

<u>Example</u>: 13% of U.S. residents live in a county with a primary care physician shortage, defined as less than one primary care physician per 2,000 people⁴



Deep inequities in the Drivers of Health Economic, social, and environmental factors that influence an individual's health or how they access or respond to care⁵

<u>Example</u>: Communities of color are 40% more likely to live in counties with consistent drinking water violations, defined as 12 consecutive quarters of violations

Economic, social, and environmental disparities have laid bare the need for cross-sector leaders to support the health of individuals and communities in a more integrated way

HEALTH

Breast Cancer

About **1 in 8** U.S. women (about **13%**) will **develop invasive breast cancer** over the course of her lifetime¹

Maternal Mortality

Black, American Indian, and Alaska Native (Al/AN) women are **2-3x** more likely to **die** from **pregnancy-related causes** than white women²

HIV Diagnosis

Among females, Black Americans accounted for **58%** of HIV infection diagnoses in 2018, although they only made up **13%** of the population³

ECONOMIC

Homelessness

17% of LGBTQ Americans report that they have **experienced homelessness** in their lifetime, which is more than 2x the rate of homelessness for the general population⁴

Poverty

For families with **single women heads of household, 23.4%** were in **poverty** compared to 11.4% for
families led by single men⁵

Wage Equity

Collectively, more than 55 million fulltime working women earned an estimated **\$545.7 billion less** than their male counterparts in 2019⁶

SOCIAL

Violence

About **1 in 3** women will experience some type of **violence** at the hands of their current or former partners **in their lifetime**⁷

Incarceration

Black and Hispanic adults are **5.9x** and **3.1x** more likely to be **incarcerated** than Whites, respectively⁸

Literacy

More than **36 million adults** in the United States **cannot read, write, or do basic math** above a third-grade level⁹

ENVIRONMENTAL

Pollution

Black and Hispanic communities are exposed to **60% excess** pollution, while White communities experience **17% less** pollution than is caused by their emissions¹⁰

Toxic Waste

Over **50%** of individuals living within **1.9 miles** of **toxic waste facilities** – **linked with health issues** such as **cancer** and **kidney failure** – are people of color¹¹

Food Insecurity

LGBT adults living in the U.S. are 2x more likely to experience food insecurity during the pandemic, compared to non-LGBT adults¹²

Moving towards health equity starts with a recognition that health is much broader than health care, and actions to address the Drivers of Health can be force multipliers in promoting full health and well-being

There is a clear business case for addressing health equity

FINANCIAL IMPACTS

Organizations see real costs of health inequities. Each year...

An estimated **\$93 billion** is spent **in excess medical costs** due to racial inequities in health¹

An estimated **\$16 trillion in GDP was lost over the last 20 years** due to race-based
inequities within & outside the health care system²

One state saw an estimated **\$2 billion in preventable health care costs** in one year³

OPERATIONAL IMPACTS

Organizations experience indirect impacts of equity initiatives or the lack thereof, such as:

An estimated **\$42** billion is lost via reduced productivity due to health disparities each year⁴

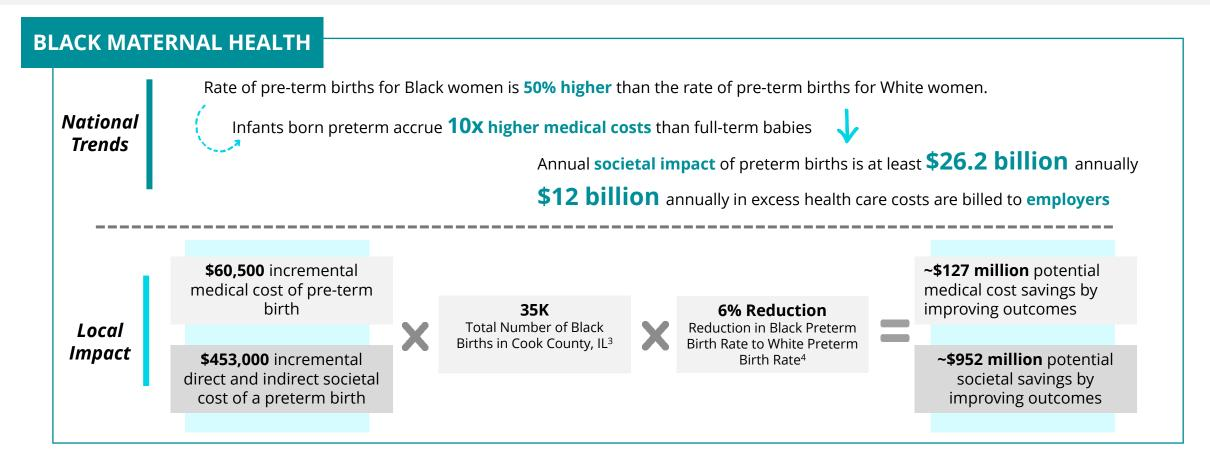


Employees experience 40% less burnout and 13% fewer sick days at organizations that have earned high-trust than those with low-trust⁵

One workforce health program was found to boost productivity by an average of one full workday per month⁶

Example: Cost reductions through eliminating disparities in pre-term births for Black women in one community

Financial costs of inequities in health outcomes can be calculated by understanding the **direct medical costs** and **societal costs** of each disparity.



Example: Ecosystems and collaboration across industries can address the underlying issues driving disparate outcomes

BLACK MATERNAL HEALTH

Life Sciences & Health Care

Health Care Quality: Hospitals serving predominantly Black populations perform worse on 12 of 15 birth outcomes¹

Financial Services

Financial Strain: Women's health is undermined by conditions of financial insecurity, often resulting in compromised physical / mental health

Energy, Resources & Industrial Products

Chemical Safety: Black women are disproportionately exposed to chemical stressors that contribute to maternal morbidity and mortality⁵



Technology, Media, & Telecom

Broadband: Maternal death rates are highest among rural communities and women of color who are most likely to face barriers to broadband⁴

Government & Public Sector

Coverage: Medicaid and CHIP cover 42% of births in the nation, nearly half of which for Black, Hispanic, or American Indian/Alaskan Native individuals²

Consumer Products

Access to Essential Goods: Black women disproportionately experience food insecurity, exacerbating risk of low birth weight and gestational diabetes³

Organizations from all industries can take action to advance health equity

Industry / Sector

Example Opportunities

Equity Initiatives in Action



Life Sciences & Health Care

Promote equitable care management, care model design, and clinical trials to more effectively treat historically disadvantaged populations

Anthem teamed to build the **Take Action for Health web tool** to provide free educational materials on key health issues and identify and **provide resources to mitigate barriers to care**¹



Government &Public Sector

Build and sustain equity-centered programs and policy to serve all communities; collect data and research to enable targeted interventions

The **CDC** is investing over \$2B in programming **to address COVID-19 disparities in underserved communities**, including racial and ethic minority populations²



Consumer Products

Leverage supply chains and customer access to deliver products such as clothing, food, and OTC medications, etc. to those in need Walmart established Healthier Food for All to design innovative solutions to connect communities with healthier food options and culturally relevant nutrition education³



Expand access to broadband, improve data protections, and provide accurate and timely health information to content viewers

Google partnered with the Morehouse School of Medicine to **launch the Health Equity Tracker**, to analyze data and systematically **identify health disparities** across the US⁴



Rethink plant locations and protocols to reduce emissions and pollution, especially near lowincome areas historically most impacted **South California Edison** launched its **Charge Ready** program to build electric vehicle charging stations, locating half **in disadvantaged communities to improve air quality**⁵



Financial Services

Develop programming to improve financial literacy and create sustainable financial solutions for the un- or under-banked JP Morgan Chase is investing \$30B in racial equity through investments in social determinants like housing, banking resources for the underserved, and workforce diversity⁶

Through our work with industry leaders, we know what success looks like and the common pitfalls organizations tend to make in activating health equity









Organization

Offerings

Community

Ecosystem

CENTRAL IDEA¹

The organization domain refers to how an employer addresses diversity, equity, and inclusion in the workplace.

Life sciences and health care organizations also should address health equity within their offerings, meaning the products and services they deliver.

The community domain is what an organization can do to improve health and equity in its own community—both geographic and virtual.

The ecosystem domain refers to what the organization can do with cross functional organizations to advance an agenda for better health and equity.

WHAT LEADERS CAN DO

- Collect and use data from employees to design equitable employee benefit programs
- Mandate cultural competency and implicit bias training for all employees
- Advance value-based payment models and reward for equitable outcomes as well as overall outcomes
- Design for equity in R&D and when creating new products and services
- Strategically invest in communities to build on existing assets while helping to fill gaps
- Partner with traditional competitors to magnify impact on health equity in the same virtual or geographic communities
- Consider diversity when selecting vendors and suppliers
- Amplify your health equity efforts through a defined policy agenda

Through our work with industry leaders, we know what success looks like and the common pitfalls organizations tend to make in activating health equity



Organization



Offerings



Community



Ecosystem

WHAT SUCCESS LOOKS LIKE

Embed health equity in organizational strategy

Make health equity a **standing agenda item** for the Board

Set **specific goals and metrics** for the leadership team

Stand up a **health equity office** with dedicated leaders who report directly to the CEO

Infuse commitment to health equity into **organization culture**

Address **the social, economic and environmental needs** of
employees and consumers,
not just clinical needs

Root **all decisions in data**, targeting specific needs and measuring outcomes

Analyze the **healthcare costs or performance losses** attributed to unmet health equity needs

Transform clinical trial inclusion criteria and protocol development

Partner with local community organizations and leaders to build trust and improve transparency

Prioritize geographies that are high need and have high density of patients/members for investment

Consult communities directly and regularly on what they need and for oversight

Track improvements across population health outcomes

Elevate the profile of the organization *and* individual leaders

Use ecosystem alliances to tackle large-scale problems

Leverage **political power** to advocate for health equity policy

Embed **health equity performance measures** in all
contracts

Use **purchasing power** to advance equitable suppliers and providers

COMMON PITFALLS

Pursuing health equity via **"off the** side of the desk" initiatives

Standing up a Health Equity Officer with **no support or funding**

Over-engineering ideas so they never reach those who need it

Failing to track progress or identify the hidden costs of leaving needs unaddressed

Re-inventing the wheel instead of partnering with existing community-based-organizations

Pursuing health equity **solely on** racial demographics

Focusing on developing a health equity brand in the ecosystem before setting up the infrastructure

Health equity is core to environmental, social, & corporate governance (ESG) strategy, a growing priority for investors and the public



ENVIRONMENT

Environmental health and health equity are interconnected

Health Equity Activation Areas:

- Disparities in environmental drivers of health
- Health impacts of climate change



SOCIAL

Health equity underpins existing tenets of the "Social" pillar while creating new pathways for social impact

Health Equity Activation Areas:

- Accessibility, affordability, and inclusivity of offerings
- Product quality and safety
- Individual & community welfare
- Human rights



GOVERNANCE

Health equity is a board-level issue that strengthens governance performance

Health Equity Activation Areas:

- Boards and C-suite prioritization of health equity
- Diverse and inclusive workforce
- Good workforce health
- Public policy & decision-making

Activating health equity can drive material societal impact as organizations face increasing pressure to measure and document their ESG progress

Copyright © 2022 Deloitte Development LLC. All rights reserved.

A snapshot of our experience driving health equity

THROUGH CLIENT SERVICES

Large Health System Activating Equity

Deloitte delivered an integrated strategic roadmap to be implemented over two years to drive Diversity, Inclusion, and Belonging across the workforce and Health Equity in key areas across 21 markets to serve 150K employees and 20M patients.

Insurance Provider's Platform for DOH

The team analyzed the prevalence of DOH issues across communities, prioritizing a "Healthy Communities" theme for all DOH efforts, delivering an integrated approach to improving health outcomes of families and the broader community, and developing a 3-year execution plan, and 90-day roadmap.

Nonprofit Organization Supporting a Major U.S. City

Deloitte delivered a comprehensive roadmap detailing activities for the short-, medium-, and long-term to help the metro region's health system become more resilient and better prepared for any future crisis through strategic investments and partnerships.

THROUGH THE HEALTH EQUITY INSTITUTE

Black Directors for Health Equity Agenda (BDHEA)

BDHEA and Deloitte's partnership has driven engagement with leaders across the health ecosystem – culminating in a 60+ page, public-facing playbook to spark stakeholders to take actions that activate health equity in their organizations and beyond

World Economic Forum (WEF)

In collaboration with WEF, Deloitte has taken a lead role in showcasing health equity and drivers of health on a global scale. Outputs of the partnership – including an equity 'footprint' assessment, an executive scorecard, and an equity playbook – will lay the foundation for organizations to better understand how to move the needle on health equity

New York Presbyterian (NYP)

DHEI collaborated with the NYP Dalio Center for Health Justice to identify and design a Drivers of Health community-based program to improve health outcomes for women and children. Deloitte Health Prism and third-party data was leveraged to hyper-target NYC neighborhoods of highest need, with project learnings consolidated into case studies to share and expand impact.

Organizations best positioned to make an impact on their communities and their bottom line have developed a strategy that is authentic to their business. We can help you get started.

What you can do

1

Launch A Data-Driven Health Equity Strategy

Gain internal alignment on role and objectives; design an operating model to oversee programming, and leverage analytics to build initiatives that play to your strengths

2

Engage Communities & Build Partnerships

Take a human-centered, culturally humble approach to identify drivers of health inequities within your communities and collaborate with partners who can enhance your impact

3

Integrate Health Equity into ESG Goals

Elevate health equity to a board level issue and gain alignment with other ESG initiatives; develop an approach to measuring impact and evaluating progress

How we can help

Commitment Scale: Help leaders understand vision and identify gaps

Greenhouse Lab: Align leaders around shared health equity priorities

HealthPrism: Analyze health and social disparities within your community

Employee Screening Tool: Reveal unmet needs within your organization

Equity By Design: Use community voices to design trustworthy and effective solutions

Trustworthy AI: Framework for designing and implementing ethnical AI solutions

D.Bias: Leverage technology to analyze AI and ML programs to identify potential bias

Strategy Accelerator: Support operationalizing strategy and track key metrics

Deloitte.

Thank You

FEBRUARY 2023



Keynote Presentation



Hugh O'Toole Innovu





Deborah Partsch Innovu





Agenda

- Definition of Health Equity
- Own the Data
- Consequences of Starting with Measure
- Illustrative Use Case
- Next Steps to go deeper on your Data Journey



Defining Health Equity

Health equity is the state in which everyone has a fair and just opportunity to attain their highest level of health.

Deloitte Center for Health Equity (the state in which everyone has a fair and just opportunity to attain their highest level of health)*

"When you developed your program, who did you have in mind?"



Data Journey



"Let data get in the way of your decisions"



Own The Data

Create Unified Record



Medical



Pharmacy



Plan Design



HRIS



Biometric



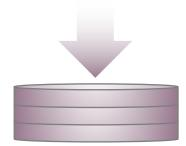
Workers' Comp



Retirement



Other Data



Enrichment Data



Medispan



AMA



NPI

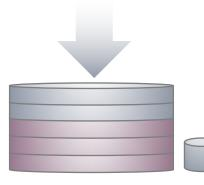
Benchmark Data




Innovu Data (3.8M lives)



MarketScan (43.6M lives)



Lens Capabilities



Enhancement Modules



Quantros Quality



Truven Grouper



Hospital & Payer Data



Additional / Custom









Consequences of Starting with Measure

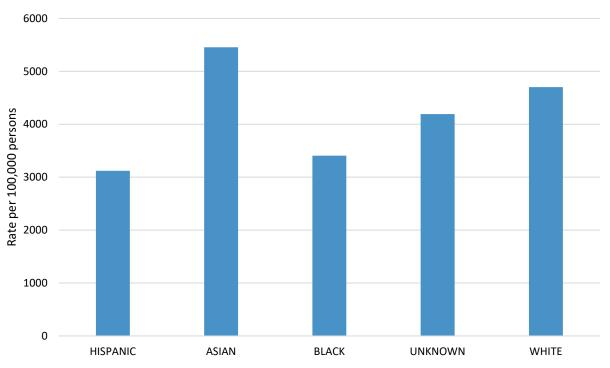
Questions not asked when you start with Measure:

- a. Individually identify Population being targeted
- b. Identifying the methodology to measure outcomes and impact on targeted community
- c. Do you have the data elements (Current and Additional) to start the analysis
 - i. Data is necessary to identify the problem and establish a baseline
 - ii. Independently identify Population
 - iii. Identify solution for desired impact
 - iv. Independently measure the outcome
- d. Enhance data sets to create more specificity on root cause



Health and Equity Case Study – Vaccinations

Innovu Data:
Lower Vaccination rates in Hispanic and Black populations







March 16, 2021

HEALTH DISPARITIES BY RACE AND ETHNICITY DURING THE COVID-19 PANDEMIC: CURRENT EVIDENCE AND POLICY APPROACHES

Adelle Simmons, Andre Chappel, Allison R. Kolbe, Laina Bush, and Benjamin D. Sommers

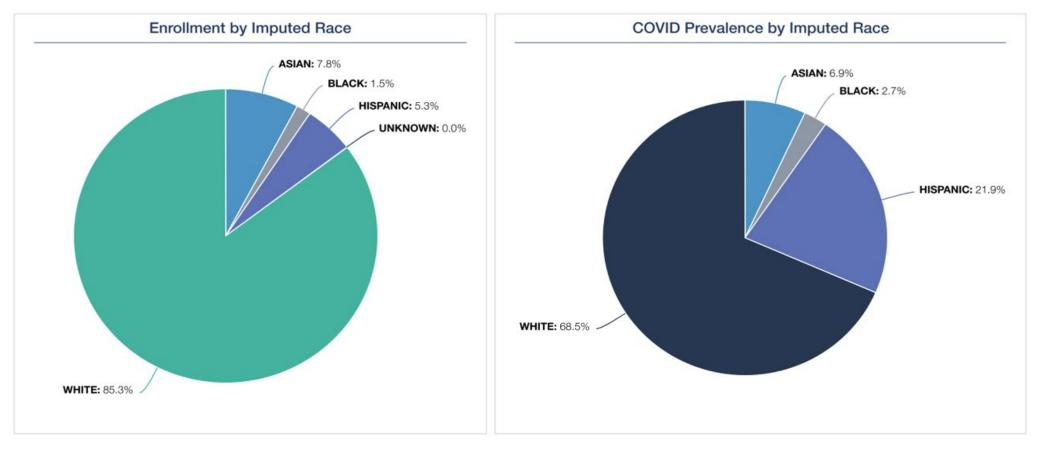
KEY POINTS

- The COVID-19 pandemic has highlighted stark health disparities among Black, Hispanic, Native American, and Native Hawaiian/Pacific Islander populations in several areas, including infections, hospitalizations, death rates, and vaccination rates.
- Key short-term policy steps to address health inequities include using existing data and collecting
 more complete data on race and ethnicity to support policymaking to reduce health disparities;
 ensuring equitable rates of COVID-19 testing, treatment, and vaccination; and improving access to
 health insurance coverage.
- Longer-term efforts should address socioeconomic drivers of variation in health outcomes and strengthen public health surveillance systems and infrastructure through data modernization.



Innovu's Book of Business in the State of Pennsylvania

When comparing Enrollment by Imputed Race to COVID Prevalence by Imputed Race for Innovu's book of business in the state of Pennsylvania, the racial disparity is highlighted even further, most noticeably for the Hispanic race.



When looking at only the state of Pennsylvania, the Hispanic race disproportion is even more dramatic (5.3% of enrollees accounting for 21.9% of COVID-19 diagnoses).



Innovu's Book of Business in Southern Pennsylvania

When comparing Enrollment by Imputed Race to COVID Prevalence by Imputed Race for Innovu's book of business across three regions in Southern Pennsylvania, the racial disparity continues to present itself but not as dramatically in Southwestern and Southeast Pennsylvania.

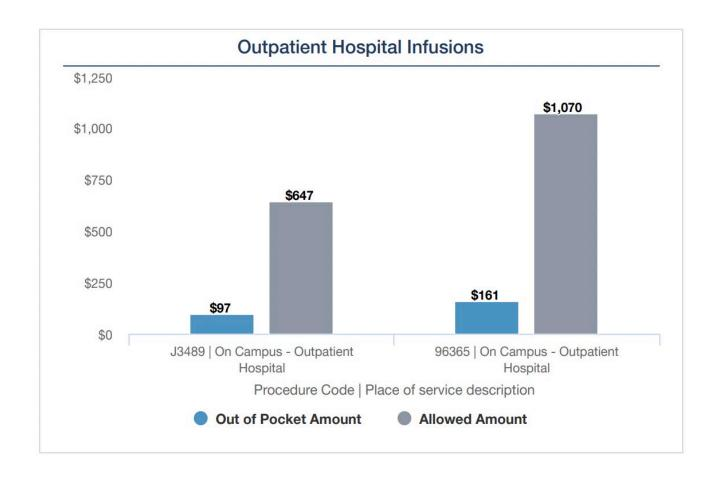
PA Region	Imputed Race*	Enrollment by Imputed Race	COVID Prevalence by Imputed Race
Southwestern	Asian	8.7%	9.7%
	Black	1.7%	4.4%
	Hispanic	3.5%	4.0%
	White	86.1%	81.9%
Southcentral	Asian	6.2%	3.4%
	Black	1.4%	0.9%
	Hispanic	9.6%	52.3%
	White	82.8%	43.4%
Southeast	Asian	7.0%	7.7%
	Black	2.9%	4.5%
	Hispanic	8.8%	9.7%
	White	81.1%	78.1%

^{*}Cases where Imputed Race is Unknown are excluded

While Southwestern and Southeast Pennsylvania reflect a COVID Prevalence that is closely aligned with their respective Enrollment by Imputed Race, Southcentral Pennsylvania is showing a significant disproportion for the Hispanic race.



Health and Equity Case Study – Treatment Non-Compliance



CCSR Category 1 Description	Diagnosis Short Description	
Socioeconomic/psychosocial factors	Other problems related to housing and economic circumstances	

- Employee has socioeconomic and problems related to housing identified in medical claims.
- The member paid over \$250 for one drug infusion at an outpatient hospital; receiving the infusion at home is not an option due to the member's housing issue.
- The member stopped taking drug therapy to treat their chronic condition.



Data Needed to Reveal Deeper Insights into Health Inequities

- Data Sets needed
 - a) Data sets that determine EE Health Inequity
 - b) Medical and Pharma to identify and measure inequity exists this is always your richest dataset
 - c) Find a possible correlation between different variables and the health inequity
- 2. Find a subpopulation that has a problem then you need to get much more data to make claims of a theory
- 3. HRIS
 - a) Climate
 - b) Race
 - c) Income
 - d) Region
- 4. Design Elements that effect utilization
- 5. Facilities used by these factors



Roundtable Presenters





Janaera Gaston
Northeast Business Group on Health





Tuesday, February 21, 2023

Janaera Gastón

Northeast Business Group on Health





NEBGH: Who We Are

- Northeast Business Group on Health (NEBGH):
 - 160 member, employer-led coalition NY Tri-state region
 - Members national and global in scope
 - Education, information and action recommendations
 - Maximize the value of healthcare benefits purchased
 - Work to create a culture of health and wellbeing for employees and family members.
 - We are mission-driven! Work we do in areas like SDOH, health equity, mental health and vaccination has impact far beyond our members.
- Our employers are diverse in industry and demographics many have > 60% employees of color
- Employers need to understand the significance the moral imperative of addressing health equity and being intentional about it
 - Providing "equal benefits for everyone" is insufficient
 - Making deliberate efforts to improve health equity enhances the health and wellbeing employees and family members





Actions to Address Implicit Bias in Race and Health Benefits



- Diversity and Inclusion Training
- Cultural Competency
- Diverse Representation, i.e., provider networks
- Collecting and Analyzing Data
- Partnering with Community Organizations
- Regular Review and Evaluation



Employer Examples

- Company 1: Provide access to healthcare for all employees
- Company 2: Support mental health for employees of color
- Company 3: Reduce disparities in Black maternal health





Questions to Ask Vendors


- 1. Can you provide data by race and/or ethnicity? Can you provide it regularly or only on request?
- 2. What methods are you using to attract diverse talent and clients?
- 3. How do you lead by example in DE&I?
- 4. How does your organization's work align with and support our DE&I strategy?
- 5. How do you engage users in evaluating how well your offerings meet their needs? How do you ensure that feedback reflects diverse users?
- 6. What is your strategy for understanding those you're not reaching?
- 7. Do you use qualitative and quantitative methods to measure the success of your offerings?
- 8. If your offerings involve machine learning and artificial intelligence, to what extent have you looked at inherent bias in your algorithms?


Source: "Obesity, Diabetes and Racial Health Equity: What Employers Can Do." (2022) Northeast Business Group on Health. https://online.flippingbook.com/view/644877113/


Resources You Can Use


NEBGH Guides with Action Steps for Employers

- Obesity, Diabetes and Racial Health Equity: What Employers Can Do (2022)
- Social Determinants of Health: A Guide for Employers (2022)
- Diabetes and Lower-Wage Workers (2020)
- Just released! Creating a Vaccination-Friendly Culture: What Employers Can Do















Dawn BrownNational Alliance of Mental Illness



Roundtable Discussion



Desmond Hollingsworth Deloitte Consulting



Hugh O'Toole Innovu



Deborah Partsch Innovu



Janaera Gaston **Northeast Business Group** on Health



Dawn Brown National Alliance of Mental Illness







Upcoming Webinars & Events

Immune Fitness and Vaccination: Overcoming Misinformation and Trust Issues | March 9 | 1:00 p.m.- 2:00 p.m. (EDT)

Employer Town Hall: Interplay Between Mental Health & the Spectrum of Addition | March 22 | 3:00 p.m. – 4:00 p.m. (EDT)

2023 Leadership Summits: June 28–29



